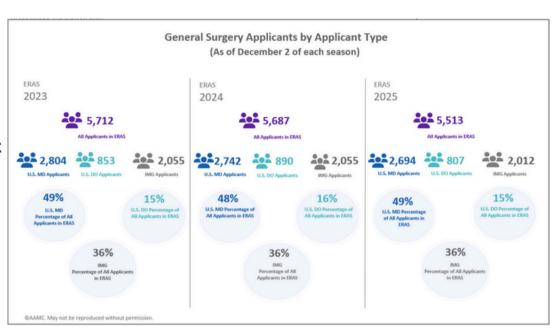
# Customizable AAMC Data General Surgery

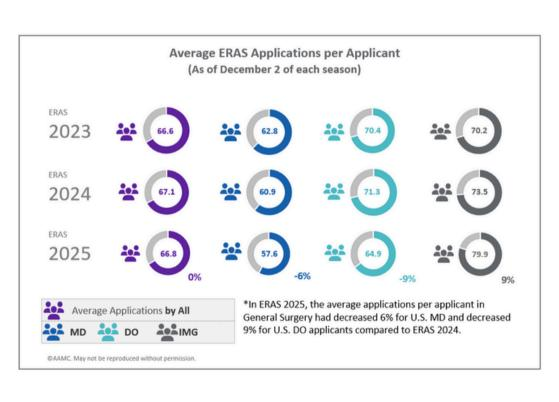


At the center of the transition to residency ecosystem, the AAMC is uniquely positioned to provide comprehensive and customizable data to our institutional partners to support their strategic planning. The charts below provide a sample of the vast data available for general surgery programs through the AAMC.

### Applicants by Applicant Type

**Source: ERAS National Statistics** 



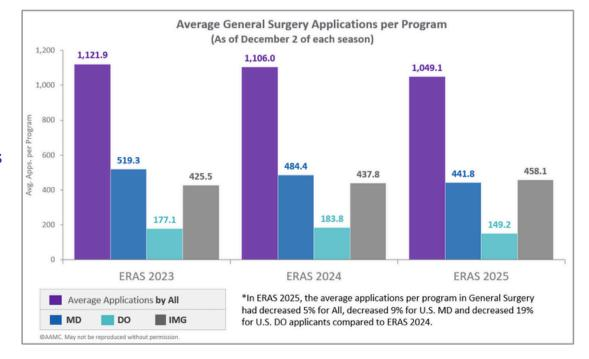


### Average Applications per Applicant

**Source: ERAS National Statistics** 

## Average Applications per Program

**Source: ERAS National Statistics** 

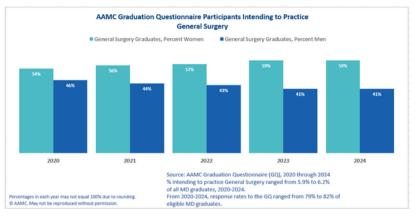


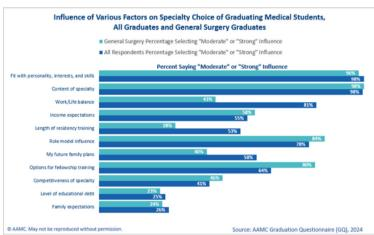




#### **Graduates Intending to Practice in the Specialty**

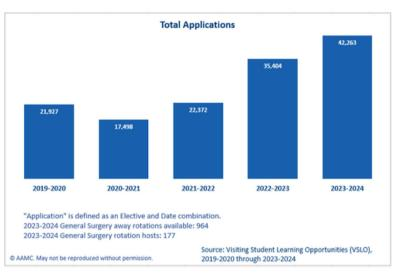
Source: AAMC Graduation Questionnaire (GQ)

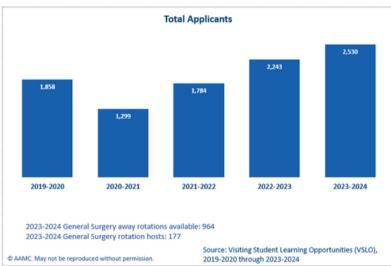


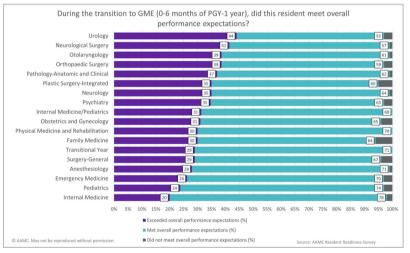


#### Away Rotation Data (VSLO)

Source: Visiting Student Learning Opportunities™ (VSLO®)







#### **AAMC Resident Readiness Survey Data**

Source: AAMC Residency Readiness Survey, 2023

### AAMC US Physician Workforce Data

Total U.S. Physicians in General Surgery, 2023

Source: AAMC U.S. Physician Workforce Data Dashboard

