Insights on Federal Funding and the National Institutes of Health

Learn Serve



Association of American Medical Colleges

Tannaz Rasouli

Senior Director, Public Policy & Strategic Outreach

Christa Wagner, PhD

Senior Legislative Analyst

GREAT / GRAND Community Forum September 25, 2019

Insights on Federal Funding and the NIH



Tannaz Rasouli, MPH **AAMC**

Senior Director of Public Policy and Strategic Outreach

trasouli@aamc.org



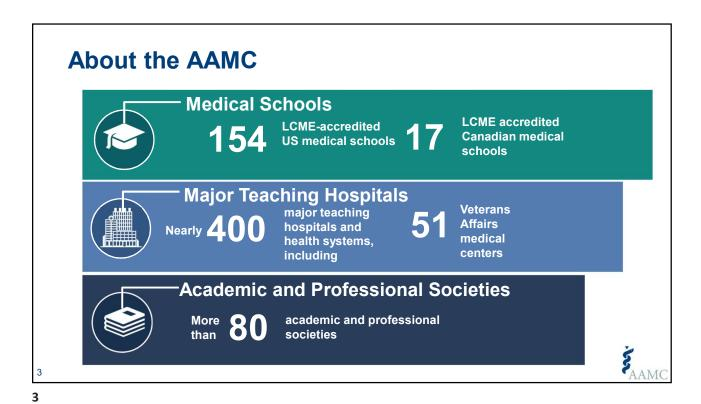
Christa Wagner, PhD

AAMC

Senior Legislative Analyst chwagner@aamc.org

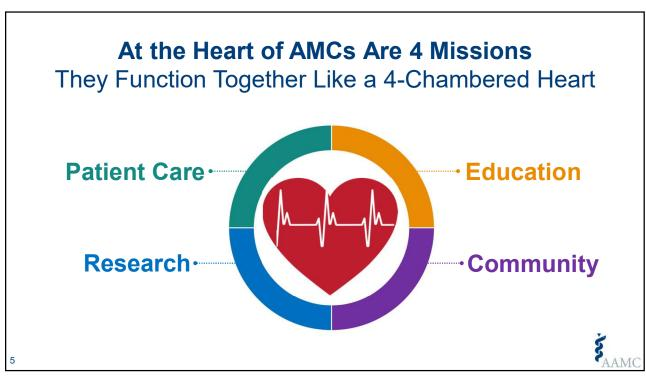


2



Academic Medicine: Disproportionate Provider of Patient Care, Research, and Training **Medical Schools** 5% of all inpatient U.S. and Teaching **Hospitals are AAMC-member teaching Hospitals** hospitals...but they account for **24%** all inpatient days 50+% 98% of comprehensive of all NIH 22% Medicare days cancer centers external grants 63% pediatric ICU beds 26% Medicaid days 74% 68% level-1 trauma centers 32% charity care costs of all residents Sources for financial, NIH, and residency data: AAMC analysis of AHA Annual Survey Database FY2017 and NIH Extramural Research Award data. Note: Data reflect all short-term, general, nonfederal hospitals. Sources for clinical date: AAMC analysis of FY 2017 AHA data, American College of Surgeons Level 1 Trauma Center designations, 2018, and the National Cancer Institute's Office of Cancer Centers, 2018. © 2019 AAMC. May not be reproduced without permission.

л



No Shortage of Advocacy Issues for Academic Medicine

NIH Medicare Medicaid Immigration Physician payment MACRA ACA

Quality measurement Value-based reimbursement Risk adjustment Inpatient
payment Outpatient payment 340B DACA Drug pricing Safety net issues

Funding for Title VII & VIII Common Rule AHRQ funding CMMI funding PCORI
funding VA research funding National Health Services Corps Higher Education

Act J-1 and H-1B visas VA contracting Student financial aid FDA regulation

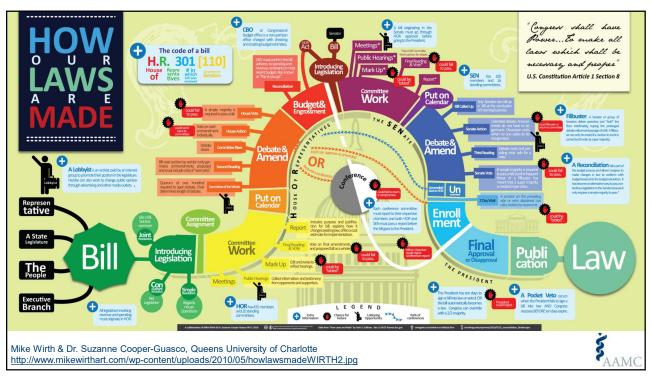
CDC Response to public health crises – opioids, Ebola, Zika Narrow networks

Health inequities Mental health coverage LDTs Graduate Medical Education

AAMC

_

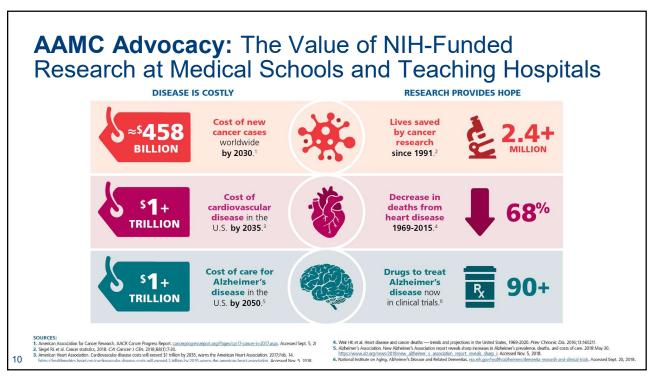
The Role of Advocacy



Government Relations Representatives



AAMC





Research Advocacy As A Community: Ad Hoc Group for Medical Research



300+ organizations representing patients, scientists & health care providers, research institutions, & industry

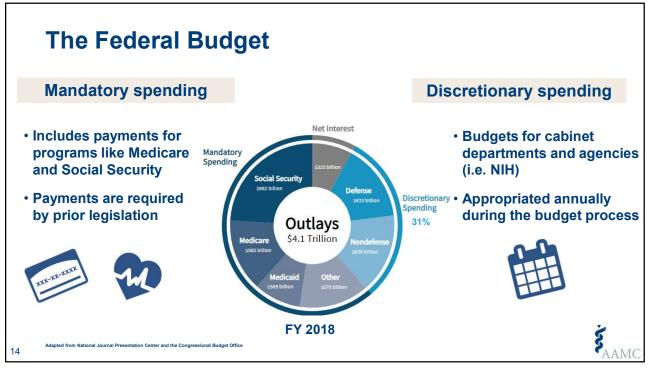
Regular steering committee meetings with I/C directors, White House, and congressional offices

Congressional briefings to educate Members of Congress and their staff about the value of the NIH investment

Weekly newsletter







The Budget: Appropriations and Authorizations

Appropriations bill

- Designates budget for federal agencies and programs
- Must be passed by:



Authorization bill

- Gives the government legal authority to spend money
- Necessary for mandatory spending

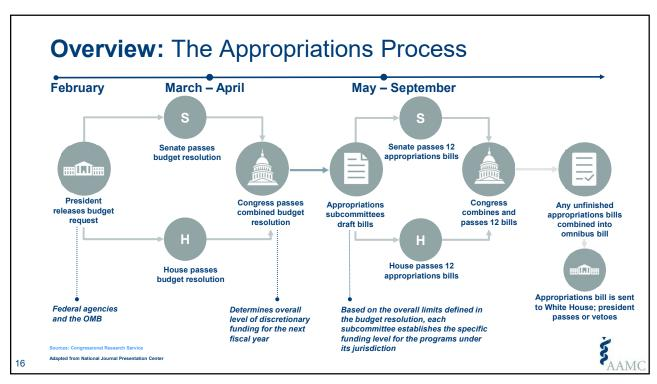




Adapted from National Journal Presentation Center

AAMC

15



President's Budget Request




- Administration kicks off the budget process
 - Budget developed beginning in September
 - OMB and Agencies help determine priorities
- February: President's Budget Request delivered

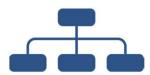
Adapted from National Journal Presentation Cente



17

Annual Appropriations Process



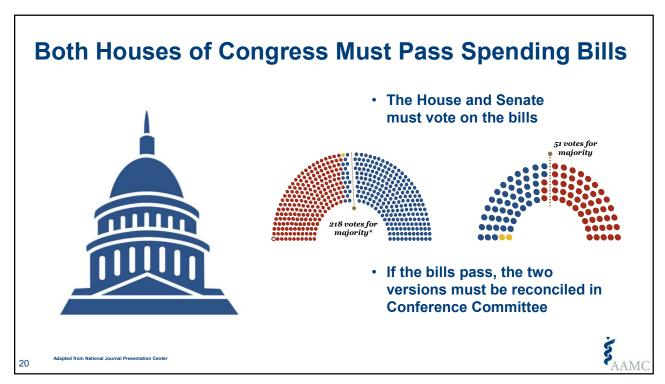


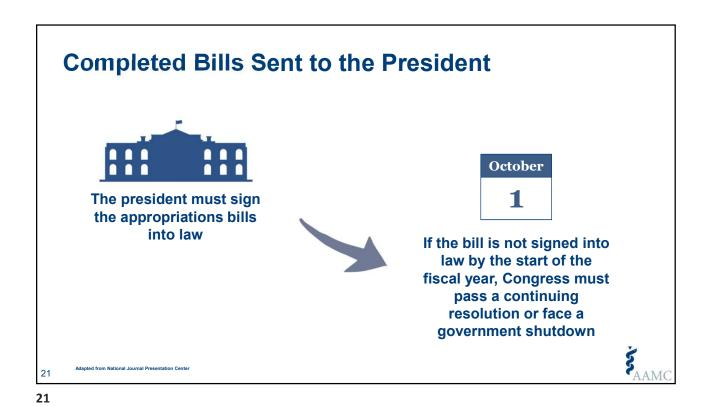
- Congress agrees to overall discretionary spending level
- Appropriators divide overall discretionary spending among 12 subcommittees through "302(b) allocations"

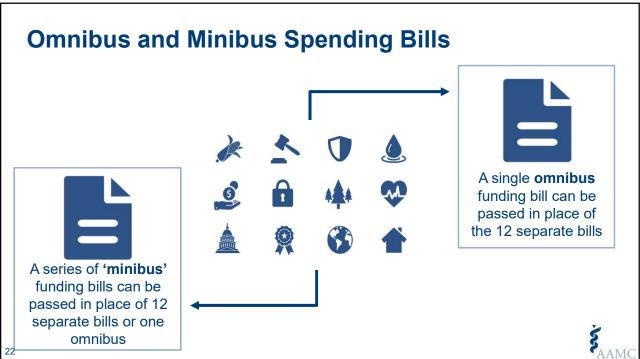
Adapted from National Journal Presentation Center



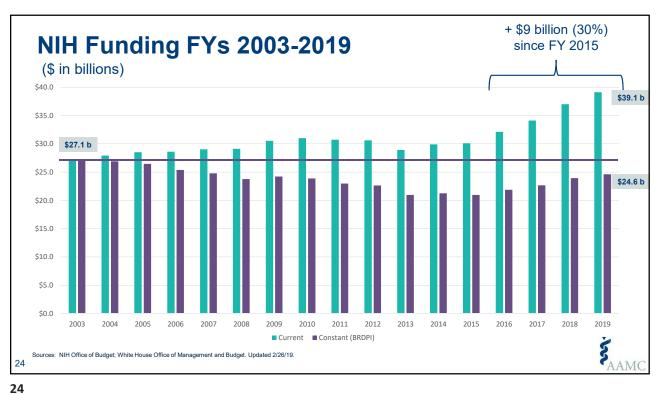












Ad Hoc Group Recommendation

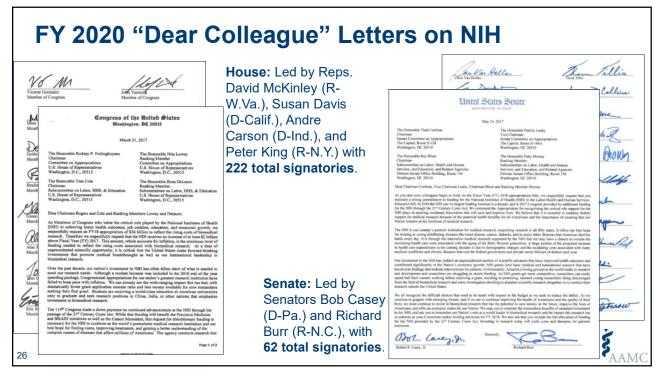
The Ad Hoc Group for Medical Research recommends at least \$41.6 billion for NIH in FY 2020, an increase of at least \$2.5 billion (6.4%) over the comparable FY 2019 funding level.

Endorsed by 300+ organizations across the research advocacy community.





25



Current State of Play: FY 2020 Funding for NIH

(\$ in millions)

	FY 2019 Final	FY 2020 House	\$ change vs FY 19	% change vs FY 19	FY 2020 Senate _{draft}	\$ change vs FY 19	% change vs FY 19
NIH Total (pre-Innov. Account)	\$38,373	\$40,592	\$2,219	5.8%	\$41,592	\$3,219	8.3%
NIH Innovation Account**	\$711	\$492	-\$219	-30.8%	\$492	-\$219	-30.8%
NIH Program Level	\$39,084	\$41,084	\$2,000	5.1%	\$42,084	\$3,000	7.7%

^{**} The 21st Century Cures Act (P.L. 114-254) established an "NIH Innovation Account" that allows appropriators to supplement NIH's base appropriation in FYs 17 - 26 with additional funds for four targeted initiatives (precision medicine, Brain Research through Advancing Innovative Technologies, cancer research, and regenerative medicine). The final FY 2019 spending bill provided the full \$711 million available to NIH in FY 19, and both the House-passed and draft Senate spending bills provide the full \$492 million available to NIH in FY 20.


27

27

Now What?

New Fiscal Year Begins October 1st

Continuing resolution necessary to avoid government shutdown



AAMC

29

Discussion



Tannaz Rasouli, MPH

AAMC

Senior Director of Public Policy and Strategic Outreach trasouli@aamc.org



Christa Wagner, PhD

AAMC
Senior Legislative Analyst
chwagner@aamc.org



