

Learn Serve

Lead

Nuts and Bolts of Virtual Interviewing

June 19, 2020

Rebecca L. Fraser, PhD, Director Dana M. Dunleavy, PhD, Director

Admissions & Selection Research & Development

Association of American Medical Colleges

Panelists

Linda Berardi-Demo, EdD, MPA

Associate Dean, Admissions and Enrollment Assistant Professor, Department of Medicine Drexel University College of Medicine

Catherine Dayton, PhD Director of Admissions, Office of the Dean University of Houston - College of Medicine

Lisa Ellenbogen, MSEd

Director of Admissions

Zucker School of Medicine at Hofstra/Northwell

Valerie Parkas, MD

Senior Associate Dean of Admissions and Recruitment

Icahn School of Medicine at Mount Sinai

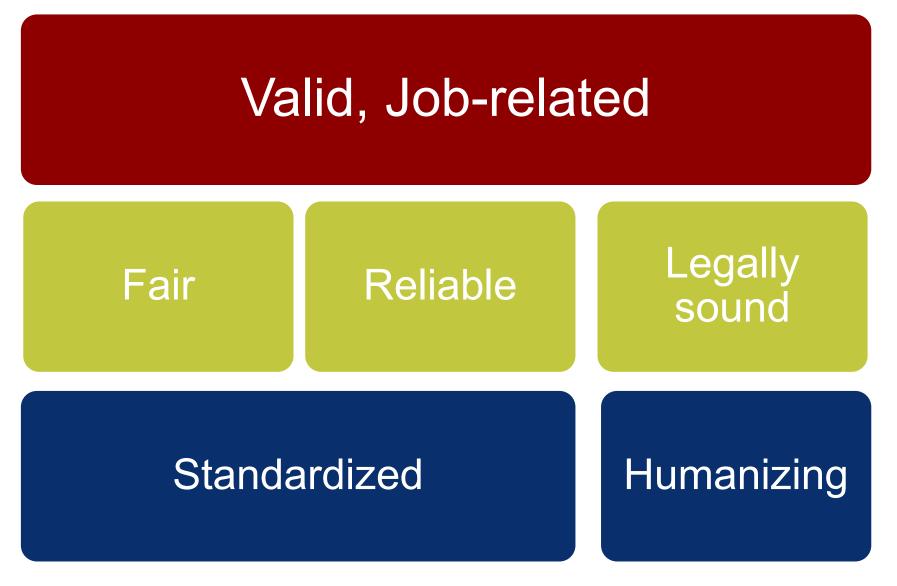


Agenda

- Background
- Setting up Virtual Interviews
- Preparing Applicants
- Preparing Interviewers
- Resources
- Question & Answer



Goals for interviews





How do virtual interviews compare to in-person?

Same

- Two-way interaction
- Questions and scoring rubric
- Standardization in questions and evaluation
- Scheduling based on applicant and interviewer shared availability

Different

- Applicants and interviewers require a device with:
 - Internet access
 - Web camera
 - Microphone
 - Interview software or app
- Eliminates travel for in-person interviews
- Less positive applicant reactions

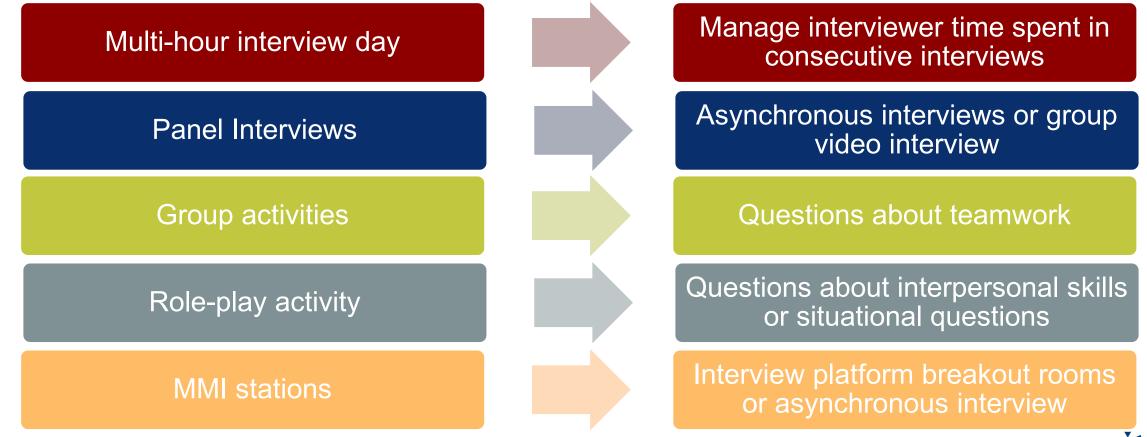


Setting Up Virtual Interviews



Modifying the interview process

Most interview questions will be equally effective, but some elements of the interview process may not be as conducive to the virtual format.





Scheduling and coordination considerations

Scheduling

- Account for different time zones across applicants
- Allow 15 mins of buffer time between back-to-back interviews

Coordinating

- Keep your virtual interview process simple. Applicants and interviewers have varying tech savviness
- Provide guidance to interviewers for selecting the interview location
- Decide which panel interviewers will ask each question and their order when asking follow up questions



Choosing a platform

- ✓ Cost
- ✓ Security and privacy
- ✓ Functionality and features
- ✓ Accessibility
- ✓ Technical support
- ✓ Customizability
- ✓ Integration capabilities



Optimizing use of your platform

There are many cool functions and features across platforms.

- Scheduling
- Waiting rooms
- Breakout rooms
- File-sharing
- Chat functionality
- Virtual backgrounds
- Recording capability

How does each
functionality or feature help
you achieve the goals of
your interview?
Reliability
Validity
Fairness
Applicant reactions



Adapting supporting materials

Information for	Interviewer Script	Interview	Interview Platform	Interview
Applicants		Schedule	Instructions	Materials
 Acknowledge unusual circumstances Detail the new process Set expectations Required forms 	 Acknowledge unusual circumstances Thank the applicant for their flexibility 	 Day/time Applicant name Applicant contact information (email, phone) Log-in & call-in information 	 Detailed instructions for using the platform FAQs Technical support info 	 Questions Scoring criteria Documentation instructions



How do you protect the virtual interview process from cheating?

Virtual interviews are less secure than in-person interviews.

- Establish and communicate ground rules
 - Complete your own interview
 - Another person cannot impersonate you for the interview
 - o Complete the interview in private
 - Not in the presence of others
 - Present your own responses
 - You may not present another person's responses as your own or receive assistance from others during the interview
 - o Interview questions cannot be shared
 - You may not provide assistance to others during their interviews
- Manage your interview content
 - Be prepared to swap out questions you suspect are compromised
 - Create multiple forms of your interview, if possible



Learning from your Colleagues Setting up the Interview

- Linda Berardi-Demo, Coordinating Virtual Interviews
- Lisa Ellenbogen, Planning for Virtual MMIs
- Kate Dayton, Selecting and Using an Interview Platform



Preparing Applicants



14 © 2020 AAMC. May not be reproduced without permission.

Set clear expectations

- Interview process
 - Scheduling
 - Length
 - Interview platform instructions and requirements
- □ Interview preparation
 - What competencies or types of questions
 - How to prepare school resources, AAMC resources
 - Opportunities to practice on the interview platform
- □ Confidentiality and security
 - What information can and cannot be shared
 - What behavior is and is not permitted
 - Consequences for breaching confidentiality
- Dress code
- Location

Acknowledge the unusual and challenging circumstances.





Consider challenging circumstances

We are all working under different circumstances.

- Varied control over interview location
 - Limited privacy
 - Different settings and backgrounds
- Varied internet access
 - Unstable or unreliable internet
- Varied access to technology
 - No webcam
 - No computer
- Varied savviness with technology
- Varied degree of adversity faced



Learning from your Colleagues Preparing Applicants

- Valerie Parkas, Ensuring Equity across Applicants
- Lisa Ellenbogen, Preparing for a Virtual MMI



Preparing Interviewers



Preparing interviewers





Technology and platform support

Prepare

- Provide a tutorial or customized training
- Encourage practice with the platform prior to interview day
- Perform a dry run with interviewers
- Share FAQs and tech support contact info

Setup

- Identify a suitable location
- Consider the setup and position of technology
- Recommend testing the technology just before the interview
- Provide log-in information and navigation instructions

Then, plan for the unexpected (disruptions, tech malfunctions, etc.)



Planning for the unexpected

Possible disruptions

- Call drops
- Computer malfunctions
- Internet fails (outage, thunderstorm)
- Laptop battery dies
- Interruptions (children, dogs, roommates)
- Incoming calls, emails, messages

Proactive planning

- Acknowledge that unexpected interruptions may occur on either side due to circumstances
- Establish a back-up plan if a technical issue cannot be resolved quickly
- Provide applicant contact info for reconnecting via phone
- Keep your computer plugged in or an outlet nearby
- Mute your microphone when you're not speaking
- Turn off email or other message notifications
- Silence your personal phone, if possible



Preparing to conduct the interview

Recommend interviewers review all interview materials in advance.

- ✓ Interview protocol
- Introductory script
- ✓ Interview questions
- ✓ Application materials typically provided
- ✓ Scoring rubric or evaluation criteria
- Documentation instructions

Remind interviewers of questions that inappropriate and off-limits

Require interviewers to complete unconscious bias training



Unconscious bias training

DIVERSITY AND INCLUSION | WORKFORCE

Unconscious Bias Resources for Health Professionals

SHARE: 🛉 🍠 in 🖾

At academic medical centers, unconscious biases can compromise diversity and inclusion efforts in admissions, curriculum development, counseling, and faculty advising, among other functions.

The AAMC provides resources and trainings to assist these institutions to meet their goals around addressing unconscious biases.

https://www.aamc.org/what-we-do/mission-areas/diversityinclusion/unconscious-bias-training

Webinar:

Mitigating Unconscious Bias in Virtual Medical School Interviews

Coming in July!



Creating a comfortable atmosphere

Discuss with interviewers how to humanize the interview experience while ensuring a fair interview process for all applicants.

- Welcome the applicant
- Acknowledge unusual circumstances
- Set clear expectations
- Be mindful, stay focused
- Follow the interview protocol
- Do not ask inappropriate questions prohibited by law



Evaluating applicants

- Apply scoring rubric or criteria consistently to evaluate applicants' interviews
- Do not consider factors outside of the applicant's control
 - Audio/video quality
 - Technology issues that may occur
 - Setting/background of location
 - Unexpected or uncontrolled interruptions
- Take steps to mitigate unconscious bias from influencing your evaluation of applicant interviews
 - AAMC webinar: Mitigating Unconscious Bias in Virtual Medical School Interviews



Interviewer checklist

Ready...

- Identify a suitable environment
- Practice using the technology
- Review the interview protocol and materials (questions, scoring)
- Complete unconscious bias training

Set...

- Scan your room
- Setup your interview space
- Minimize technology-driven distractions or interruptions

Go!

- Create a comfortable atmosphere
- Follow the interview protocol to ensure a fair process for all applicants
- Document your evaluations



Learning from your Colleagues Preparing Interviewers

- Kate Dayton, Humanizing the Virtual Interview
- Linda Berardi-Demo, Preparing Interviewers for the Virtual Platform
- Valerie Parkas, Evaluating Applicants Fairly



Key Takeaways

- Validity, reliability, fairness, and applicant reactions are critical to successful interviews.
- Virtual interviews demand thoughtful planning to humanize the interview experience.
- Setting clear expectations and creating a comfortable atmosphere can improve applicant reactions.
- Guidance and support related to technology, location, and the interview process will help interviewers conduct smooth and successful interviews.



AAMC Virtual Interview Resources

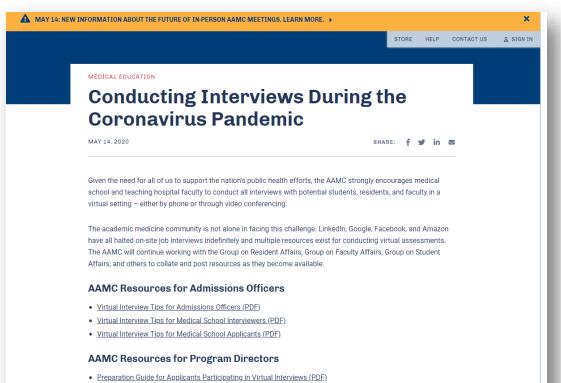


29~ © 2020 AAMC. May not be reproduced without permission.

AAMC Virtual Interview Guidance

Online resources available for conducting virtual interviews, including webinars:

- Creating a Positive Virtual Interview Experience
 - Admissions interviewers
- Mitigating Unconscious Bias in Virtual Medical School Interviews
 - Admissions interviewers and officers
- Prep for Success in your Virtual Interview
 - Applicants, Pre-health advisors



Best Practices for Conducting Residency Program Interviews (PDF)

<u>Virtual Interview Tips for Program Directors (PDF)</u>
 <u>Virtual Interview Tips for Interviewers (PDF)</u>



Peer-Reviewed Articles Published in Medical Journals About Virtual Interviewing

- Daram SR, Wu R, Tang SJ. Interview from anywhere: feasibility and utility of web-based videoconference interviews in the gastroenterology fellowship selection process. Am J Gastroenterol. 2014;109(2):155-159.
- Edje L, Miller C, Kiefer J, Oram D. Using Skype as an alternative for residency selection interviews. *J Grad Med Educ*. 2013;5(3):503-505.
- Pasadhika S, Altenbernd T, Ober RR, Harvey EM, Miller JM. Residency interview video conferencing. *Ophthalmology*. 2014;119(2):426-426.e5.
- Pourmand A, Lee H, Fair M, Maloney K, Caggiula A. Feasibility and usability of tele-interview for medical residency interview. *West J Emerg Med*. 2018;*19*(1):80-86.
- Shah SK, Arora S, Skipper B, Kalishman S, Timm TC, Smith AY. Randomized evaluation of a web based interview process for urology resident selection. *J Urol*. 2012;187(4):1380-1384.
- Stephenson-Famy A, Houmard BS, Oberoi S, Manyak A, Chiang S, Kim S. Use of the interview in resident candidate selection: a review of the literature. *J Grad Med Educ*. 2015;7(4):539-548.
- Vadi MG, Malkin MR, Lenar J, et al. Comparison of web-based and face-to-face interviews for application to an anesthesiology training program: a pilot study. *Int J Med Educ*. 2016;7:102-108.
- Williams K, Kling JM, Labonte HR, Blair JE. Videoconference interviewing: tips for success. J Grad Med Educ. 2015;7(3):331–





