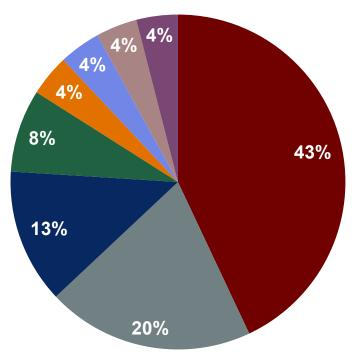
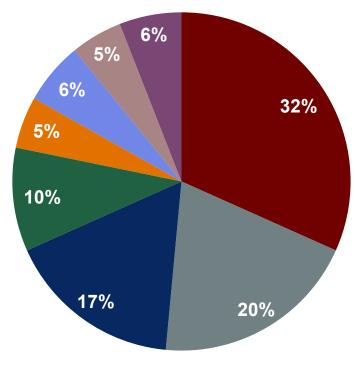
Figure 1: Fully-Accredited Medical School Revenue by Source





Median = \$674M

- Practice Plan
- Other Grants and Contracts
- Tuition and Fees



Median = \$311M

- Federal Grants and Contracts
- Gifts and Endowment

■ Hospital ■ Government and Parent Support

■ Miscellaneous Sources

Source: LCME Part I-A Annual Financial Questionnaire © Association of American Medical Colleges 2020. All rights reserved.



Figure 2: Fully-Accredited Medical School Revenue by Source 141 Medical Schools, FY 2019

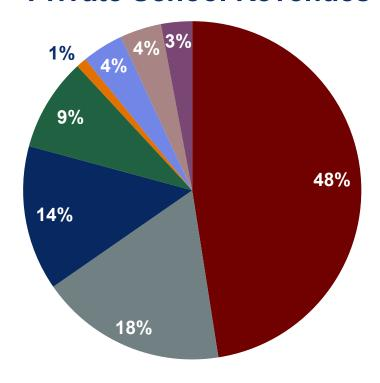
Public School Revenues

3% 4% 9% 37% 13% 22%

Median = \$654M

- Practice PlanOther Grants and ContractsTuition and Fees
- Hospital
- Government and Parent Support
- Miscellaneous Sources

Private School Revenues



Median = \$838M

- Federal Grants and Contracts
- Gifts and Endowment



Source: LCME Part I-A Annual Financial Questionnaire © Association of American Medical Colleges 2020. All rights reserved.