

Quality Payment Program (MACRA) Proposed Rule 2019

August 16, 2018





The information contained within this slide deck is confidential and should not be used beyond its intended purpose or publicly posted.

Please contact the Faculty Practice Solutions Center® team at (<u>FPSCProductDelivery@vizientinc.com</u>) with questions regarding use and dissemination of this material.





Questions and Feedback

- AAMC Staff
 - Gayle Lee, galee@aamc.org
 - Kate Ogden, <u>kogden@aamc.org</u>
- Vizient Staff
 - Chelsea Arnone, chelsea.arnone@vizientinc.com
 - Dave Troland, <u>david.troland@vizientinc.com</u>
 - Jake Langley, jake.langley@vizientinc.com





Agenda

- Quality Payment Program (QPP): Background
- 2. Merit-based Incentive Payment System (MIPS) Overview and Eligibility
- 3. Performance Categories
- 4. MIPS Scoring and Performance Thresholds
- 5. Qualified Participants in Advanced APMs
- MIPS APMs
- 7. Question and Answer



2019 Medicare Physician Fee Schedule and Quality Payment Program Proposed Rule



- Displayed July 12, published in Federal Register July 27
 - https://www.federalregister.gov/documents/2018/07/27/2018-14985/medicare-program-revisions-to-payment-policies-under-the-physician-fee-schedule-and-other-revisions



MACRA Crossroads: Quality Payment Programs



Merit-based Incentive Payment System (MIPS)

- +/- 4% in 2019
 - +/-5% in 2020
 - +/-7% in 2021
 - +/-9% in 2022

CMS estimates 650,000 clinicians for 2020

Advanced Alternative Payment Models (AAMPs)

• +5% for 2019-2024

Estimates 160,000 to 215,000 clinicians will become QPs for 2021 payment year -Total lump sum payments \$600-800 million



MACRA Timeline



powered by Vizient & AAMC

	2016	2017	2018	2019	2020	2021	2022	2023	2024	2025	2026 and later
Fee Schedule Updates	0.5	0.5	0.5	0.5	0	0	0	0	0	0	.75 for QAPMS .25 for MIPS/ partial QAPMS
QAPMS				5% Incentive Payment							
MIPS		1st MIPS perfor- mance year		<u>+</u> 4%	<u>+</u> 5%	<u>+</u> 7%			<u>+</u> 9%		

*QAPMS: qualifying alternative payment models based on Medicare payment/patient threshold requirements and excluded from MIPS
*MIPS: Merit-based Incentive Payment System, a consolidated pay-for-performance program, \$500M annual pool is allocated for exceptional performers for CY 2019-2023



2019 Proposed Rule Timeline (Year 3)



Proposed Rule Posted July 12, 2018 Comment Submission Deadline Sept 10, 2018

Final Rule Expected Nov 1, 2018 Performance Year Begins 2019 2021
Payment
Year Based
on 2019
Performance
Year



Key Themes for QPP Program: 2019



- Ease burden on clinicians in MIPS track
- Revise the MIPS Promoting Interoperability category (formerly known as Advancing Care Information)
- Support small and rural practices
- Focus on more meaningful measures
- Gradual transition





Merit-based Incentive Payment System (MIPS) Overview and Eligibility



Overview of MIPS



Performance Evaluated

Eligible Clinicians are assessed on four performance categories (Quality, Cost, Improvement Activities, Promoting Interoperability)



Performance Scored

Receive a score from 0-100 points based on performance



Payment Adjusted

Medicare Part B
payments are
adjusted up or down
in payment year
based on
performance score



MIPS Timeline



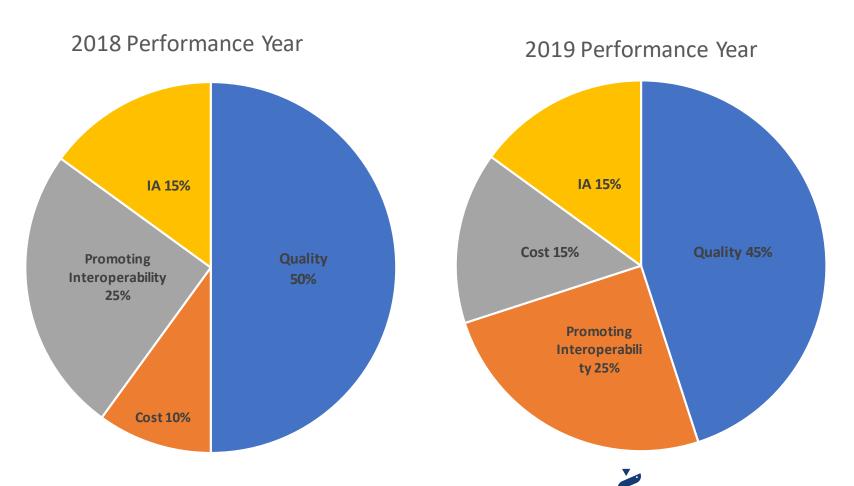
2019 Performance Year: Jan 1, 2019-Dec 31, 2019 Deadline for Data Submission: Mar 31, 2020 (Feedback provided after data submitted)

Payment adjustments applied to each claim: Jan 2021



MIPS Composite Performance Score: Four Categories







Who Does MIPS Apply to?

Year 2 (2018)

- Physicians
- Nurse Practitioners
- Clinical Nurse Specialists
- Physician Assistants
- Certified Registered Nurse Anesthetists

Proposed Year 3 (2019)

- Same as Year 2 plus:
- Physical Therapists
- Occupational Therapists
- Clinical Psychologists
- Clinical Social Workers



Exceptions to MIPS Participation for Certain Clinicians



Participants in Advanced APMs

 Must meet threshold of Medicare payments or patients through Advanced APM to be qualifying APM participant or partial qualifying APM participant.

First year clinician enrolled in Medicare program

 Not treated as MIPS-eligible clinician until subsequent year.



Exceptions to MIPS Participation for Certain Clinicians



Low Patient Volume Year 2

• CMS excludes clinicians or groups who bill ≤\$90,000 OR provide care for ≤200 Medicare beneficiaries

Low Patient Volume Year 3

- CMS excludes clinicians billing < \$90,000 a year in allowed charges for covered professional services under MPFS, AND
- Providing covered professional services to fewer than 200 Medicare beneficiaries a year AND
- Providing fewer than 200 professional services under the MPFS.



Opt-in Policy for Low-Volume Threshold



- CMS has proposed an opt-in policy for MIPS eligible clinicians who are excluded from MIPS based on the low-volume threshold
- If MIPS eligible clinicians meet or exceed at least one of low-volume threshold criteria, they may choose to participate and report under MIPS.



Eligible Clinician Identifiers in MIPS: Options for Participation in 2019



Individuals

- Defined by unique TIN/NPI
- Similar reporting mechanisms as current programs

Group Practices

- Defined by TIN
- Similar reporting mechanisms as current programs

In an APM (Groups)

- APMs recognized by CMS
- Examples are ACOs (all tracks), Oncology Care Model, CPC+

Virtual Groups

- Two or more
 TINs composed
 of solo
 practitioner or
 group with 10 or
 fewer eligible
 clinicians under
 TIN
- Providers can elect to form a virtual group with at least one other solo practitioner or group



Separate Subgroup Reporting?



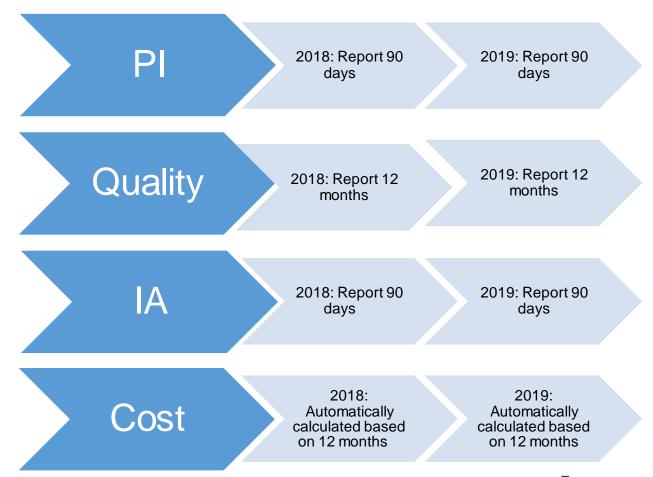
CMS solicits comments on how a portion of a group could report as a subgroup, asking the following:

- How would a subgroup be scored & how would payment adjustment apply?
- Would performance data be aggregated with primary group to determine score?
- Should the subgroup register?





MIPS Performance Period





Data Submission: Group Reporting 2019



Performance Category	Group Reporting			
Quality (eCQMs, MIPS CQMs, QCDR measures, CMS-approved survey measures, administrative claims measures, claims)	 Direct Log-in and upload CMS Web Interface (groups 25 or more eligible clinicians Medicare Part B claims (small practices only) 			
Cost	Administrative claims (no submission required)			
Promoting Interoperability	DirectLog-in and uploadLog-in and attest			
Improvement Activities	DirectLog-in and uploadLog-in and attest			





Submission Type

2017 and 2018 Performance Years	2019 Performance Year
MIPS-eligible clinicians are required to use only one submission mechanism per performance category	Individual MIPS-eligible clinicians and groups could submit measures and activities through multiple submission types within a performance category as available and applicable to meet requirements of the performance categories. CMS will use the highest score.



2019 Performance Year: Facility-based Clinicians



- May select Hospital Value-based Purchasing (VBP) score in place of MIPS reporting
- Limited to quality and cost performance categories
- Hospital VBP score converted to MIPS score
- Applies to clinicians that furnish 75% or more of their services in inpatient hospital or emergency room or <u>outpatient hospital</u>.
 - For a group, 75% of ECs must meet eligibility criteria as individuals





MIPS Performance Categories: Quality, Cost, Improvement Activities, Promoting Interoperability





Quality (45% Weight): 2019

Select from individual measures or a specialty measure set

- Requires reporting of 6 measures
- 1 of 6 measures must be an outcome measure (if there is no outcome measure, must report high priority measure)
- Data completeness criteria set at 60%

GPRO web interface users required to report all quality measures for a <u>full year</u>

One additional population measure (All-Cause Hospital Readmission--only for groups of 10+, minimum case of 200)



Quality Performance: Key Changes in 2019



34 quality measures are proposed for removal.

CMS seeks comment on whether they should implement a system where quality measures are classified at particular value (gold, silver, bronze) and points are awarded based on the value of the measure. (e.g. gold could include outcome measures, bronze would be process measures or topped out measures).

New facility-based scoring option (effective until 2019).

Topped out measures: CMS proposes that an extremely topped out measure could be removed in the next rulemaking cycle.



Web Interface Measures in 2018

faculty practice® solutions center

powered by Vizient & AAMC

NOTE: Only those measures with a MSSP Benchmark will count (11 of the 15 measures) towards your final score.

Measure	Savings Program Benchmark
2-Component Diabetes Composite Measure	Yes
Preventative Care and Screening: Influenza Immunization	Yes
Pneumonia Vaccination Status for Older Adults	Yes
Breast Cancer Screening	Yes
Colorectal Cancer Screening	Yes
BMI Screening and Follow-up	Yes
Depression Screening and Follow-up	Yes
IVD: Use of Aspirin or other Antiplatelet	Yes
Tobacco Use Screening and Cessation Intervention	Yes
Screening for Falls Risk	Yes
Controlling High Blood Pressure	Yes
Statin Therapy for the Prevention and Treatment of CVD	No
Medication Reconciliation Post-Discharge	No
Depression Remission at 12 Months	No



Web Interface Measures Proposed for Removal



- Medication Reconciliation Post-Discharge
- Pneumococcal Vaccination Status for Older Adults
- Diabetes Eye Exam
- Preventive Care and Screening: BMI Screening and Follow-up plan
- Ischemic Vascular Disease (IVD) Use of Aspirin or Another Antiplatelet
- Falls Screening for Future Fall Risk (there will be a new combined measure)



Proposed Changes to Web Interface Measures



Depression Remission at 12 months

Previous description: The percentage of patients 18 years of age and older with major depression or dysthymia who reached remission 12 months after an index visit

Change: The percentage of adolescent patients 12-17 years of age an adult patients 18 years of age or older with major depression or dysthymia who reached remission 12 months after an index event date.





Cost (Weight 15%): 2019

- Based on current two Value Modifier Program Measures
 - Medicare Spending Per Beneficiary (MSPB)
 - Total Per Capita Cost (includes Medicare Part A and B payments)
- CMS proposes 8 episode-based cost measures developed in collaboration with expert clinicians and stakeholders for 2019
- No additional reporting required; calculated from claims data
- Will provide feedback to providers



CMS Announces 8 Episode Groups



- 1. Elective Outpatient Percutaneous Coronary Intervention (PCI)
- 2. Knee Arthroplasty
- 3. Revascularization for Lower Extremity Chronic Critical Limb Ischemia
- Routine Cataract Removal with Intraocular Lens (IOL) Implantation
- Screening/Surveillance Colonoscopy
- 6. Intracranial Hemorrhage or Cerebral Infarction
- 7. Simple Pneumonia with Hospitalization
- 8. ST-Elevation Myocardial Infarction (STEMI) with (PCI)



Attributing Episode Groups to Clinicians



- Assignment of responsibility for an episode of care to a clinician.
- Procedural episode groups are attributed to clinician responsible for triggering procedure (e.g. surgical procedure).
- Acute inpatient medical condition groups are attributed to clinicians who billed at least 30% of inpatient evaluation services.



Improvement Activities (Weight 15%): 2019



Report for 90 days. Subcategories of activities:

Expanded Practice Access

- Same day appointments
- After hours clinician advice

Population Management

- Monitoring health conditions & providing timely intervention
- Participation in a QCDR

Care Coordination

- Timely communication of test results
- Timely exchange of clinical information with patients AND providers
- Use of remote monitoring and telehealth

Beneficiary Engagement

- Establishing care for complex patients
- Patient selfmanagement & training
- Employing shared decision making

Patient Safety & Practice Assessment

Use of clinical or surgical checklists

Practice
 assessments
 related to
 maintain
 certification

Participation in an APM

- As defined on prior slide
- At a minimum receive ½ CPIA score for APM participation

CMS adds six measures.



Improvement Activities and Group Reporting



 For MIPS group reporting, all clinicians in the group will receive credit if at least one clinician in the group (TIN) has performed the Improvement Activity for 90 days.



Promoting Interoperability (Weighted 25%): Key Changes 2019



- Advancing Care Information renamed Promoting Interoperability.
- Clinicians must use 2015 Edition CEHRT in 2019.
- 10 point bonus for use of 2015 Edition CEHRT eliminated.
- New Performance-based Scoring
 - Eliminates base, performance and bonus scores
- 100 total points in category



Promoting Interoperability Scoring: Key Changes 2019



2018

- Base score (worth 50%)submit at least a 1 in the numerator of certain measures AND submit "yes" for Security Risk Analysis measure
- Performance score (worth 90%) determined by a performance rate for each measure
- Bonus score of 10%
- Maximum score is 165% (capped at 100%)

2019

- Performance scoring at individual measure level
- Each measure scored based on numerator and denominator or yes/no
- Add scores from each measure together to calculate total score





Promoting Interoperability

Objectives	Measures	Maximum Points
E-prescribing	E-prescribing	10 point
	Query of PDMP	5 bonus points
	Verify Opioid Treatment Agreement	5 bonus points
Health Information Exchange	Support Electronic Referral Loops by Sending Health Information	20 points
	Support Electronic Referral Loops by Receiving and Incorporating Health Information	20 points
Provider to Patient Exchange	Provide Patients Electronic Access to their Health Information	40 points
Public Health and Clinical Data Exchange	Choose 2: -Immunization Registry Reporting -Public Health Registry Reporting -Clinical Data Registry -Syndromic Surveillance	10 points





Promoting Interoperability

- Two new measures were added to the eprescribing objective:
 - Query of Prescription Drug Monitoring Program (PDMP)
 - Verify Opioid Treatment Agreement





MIPS Scoring and Performance Thresholds



Performance Threshold and Payment Adjustment

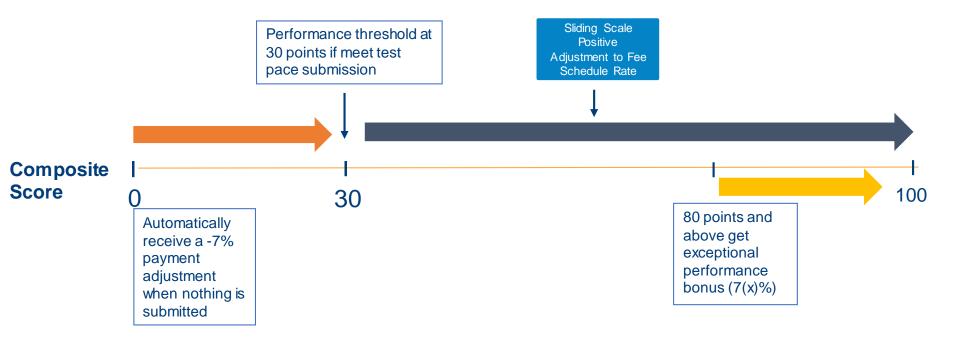


Year 1 (2017)	Year 2 (2018)	Year 3 (2019)
3 points (to avoid penalty and get neutral score)	15 points (to avoid penalty and get neutral score)	30 points (to avoid penalty and get neutral score)
70 points (qualifies for exceptional performance bonus)	70 points (qualifies for exceptional performance bonus)	80 points (qualifies for exceptional performance bonus)
Payment adjustment for 2019 MIPS payment year ranges from -4% to + (4% x scaling factor)	Payment adjustment for 2020 MIPS payment year ranges from -5% to + (5% x scaling factor)	Payment adjustment for 2021 MIPS payment year ranges from -7% to +(7% x scaling factor)



MIPS Payment Adjustment: 2021







MIPS Scoring: Bonus for Complex Patients



- Complex patient bonus is continued in the 2019 performance year.
- Awards small bonus for caring for complex patients.
- Determined by Hierarchical Condition Category (HCC) risk score and score based on the percentage of dual eligible beneficiaries.
- Bonus of 1-5 points.





Qualified Participants in Advanced APMs




Advanced APMs and Bonus Payments



 Clinicians who participate in the most advanced APMs may be determined to be qualifying APM participants ("QPs").

· QPs:

- Have to meet a threshold requirement
- Are not subject to MIPS
- Receive 5% lump sum bonus payments for years 2019-2024
- Receive a higher fee schedule update for 2026 and onward





What does it take to be an Advanced APM and receive the 5% bonus?



- Use of certified EHR technology (CEHRT)
- Payment based on quality measures comparable to MIPS quality measures
- Bear financial risk for monetary losses in excess of a nominal amount, or APM is a Medical Home Model expanded under §1115A(c)



Advanced APM 2019: Change to CEHRT Use



Year 1 and 2

To qualify as advanced APM, at least **50%** of eligible clinicians in each APM entity must use CEHRT

Year 3 Proposed

To qualify as advanced APM, at least **75%** of eligible clinicians in each APM entity must use CEHRT



Nominal Risk Amount: In General



- Revenue-based nominal amount standard is:
 - 8% of average estimate total Medicare Parts A & B revenue of <u>providers and suppliers participating</u> <u>in APM entities</u>
- CMS proposes retaining 8% revenue based nominal amount standard through performance period 2024.





2019 Advanced APMs

Comprehensive End Stage Renal Disease Care Model (2-sided risk)

New Potential Models

Shared Savings Program Track 1+, 2, and 3

Vermont All Payer ACO model; MD Total Cost of Care Model

Oncology Care Model (2-sided risk)

Next Generation ACO Model

Comprehensive Primary Care Plus (CPC+)

BPCI Advanced

Comprehensive
Care for Joint
Replacement (CJR)
Payment Model
(CEHRT)



Medicare Threshold Requirements for Qualifying and Partial Qualifying APMs



- To be classified as "qualifying APM participant" or "partial qualifying APM participant," have to meet or exceed certain thresholds related to APM entities
- Threshold can be set using patients or services

Years	Min Thresholds for APM Participant (Payment)		Min Thresholds for APM Participant (Patient)	
	Qualifying	Partial Qualifying	Qualifying	Partial Qualifying
2019-2020	25%	20%	20%	10%
2021-2022	50%	40%	35%	25%
2023 and beyond	75%	50%	50%	35%

The thresholds are based on Medicare FFS revenue and patients ONLY. FFS & All-Payer combination begins in 2021 and have separate requirements.





All Payer Option: Overview

- Starting in performance year 2019, there are two pathways to become QPs:
 - Medicare option: achieve status exclusively based on participation in Advanced APMs within Medicare FFS or
 - All payer option: achieve status based on combination of participation in Advanced APMs within Medicare FFS AND Other Payer Advanced APMs offered by other payers.





All Payer Combination Option

	20	21	20	22	20	23	2024 an	d later
	Payment Amount Method							
	Medicare Min	Total	Medicare Min	Total	Medicare Min	Total	Medicare Min	Total
QP Payment Amt Threshold	25%	50%	25%	50%	25%	75%	25%	75%
Partial QP Payment Amt Threshold	20%	40%	20%	40%	20%	50%	20%	50%
	Patient Count Thresholds							
QP Pt Threshold	20%	35%	20%	35%	20%	50%	20%	50%
Partial QP Pt Threshold	10%	25%	10%	25%	10%	35%	10%	35%





All Payer Combination Option

QP determinations are conducted sequentially so that Medicare option is applied before the All-Payer Combination option.

Only clinicians who do not meet the thresholds to become QPs under Medicare option are able to request QP determination under the All-Payer Combination.

Eligible clinicians can be assessed at the individual level or at the APM Entity level to determine if they meet the QP threshold at 3 snapshot dates.



Other Payer Advanced APMs: Criteria



2019

Any payer other than traditional FFS Medicare (Medicaid, Medicare Advantage, other commercial and private payers, CMS multi-payer models)

75% or more of ECs in each APM entity to use CEHRT (must submit evidence of CEHRT usage)

Payment based on quality measures comparable to MIPS

Must bear more than nominal financial risk or is Medicaid Medical Home Model



Other Payer Advanced APMs Nominal Risk Standards



- For 2019 2024 nominal amount of risk must be:
 - Marginal risk of at least 30%
 - Minimum Loss Rate of no more than 4%
 - Total Risk: at least 3% of expected expenditures for which APM entity is responsible OR 8% revenuebased nominal amount standard for total risk.



Determination of Other Payer Advanced APMs



- Prior to QP Performance period, CMS will make Other Payer Advanced APM determinations based on information voluntarily submitted by payers or eligible clinicians.
- Payer initiated process available for performance year 2019 for Medicaid, Medicare Advantage and payers aligning with CMS Multi-Payer Models. (remaining payer types in future years).
- Determination effective for 5 years if no changes made (change from 1 year proposed in last year's rule).





MIPS APM Scoring





MIPS APM Scoring Standard

- Less burdensome way of participating in MIPS for eligible clinicians in APMs that do not meet the definition of "Advanced APM" or
- Applies to eligible clinicians who are in an Advanced APM but do not meet the thresholds for Medicare payments through the APM or Medicare patients treated through the APM.



Background: MIPS APMs and Scoring



Eligible Clinicians considered part of APM Entity

 Must be on APM participation list on March 31, June 30, or August 31 of performance year (in year 2 for full TINs, December 31 is added)

Criteria for MIPS APM

- APM Entities participate in APM under agreement with CMS
- APM Entities include eligible clinicians on participation list
- APM bases payment incentives on performance on cost/utilization and quality measures

Examples

- Shared Savings Program (all tracks)
- Next Generation ACO
- CPC Plus
- Oncology Care



MIPS APM Scoring for Eligible Clinicians: Weights



	Transition Yea	2018/2019	
MIPS Performance Category	SSP & Next Generation ACOs	Other MIPS APMs	All MIPS APMs
Quality	50%	0%	50%
Cost	0%	0%	0%
IA	20%	25%	20%
ACI/Promoting Interoperability	30%	75%	30%





2019 List of MIPS APMs

BPCI Advanced

Comprehensive Care for Joint Replacement Model Comprehensive ESRD Care Model (LDO Arrangement) Comprehensive ESRD Care model (non-LDO onesided risk arrangement)

Comprehensive ESRD Care Model (non-LDO twosided risk arrangement)

Shared Savings Program Track 1 Shared Savings Program Track 2 Shared Savings Program Track 3

Shared Savings Program Track 1+ Next Generation ACO Model

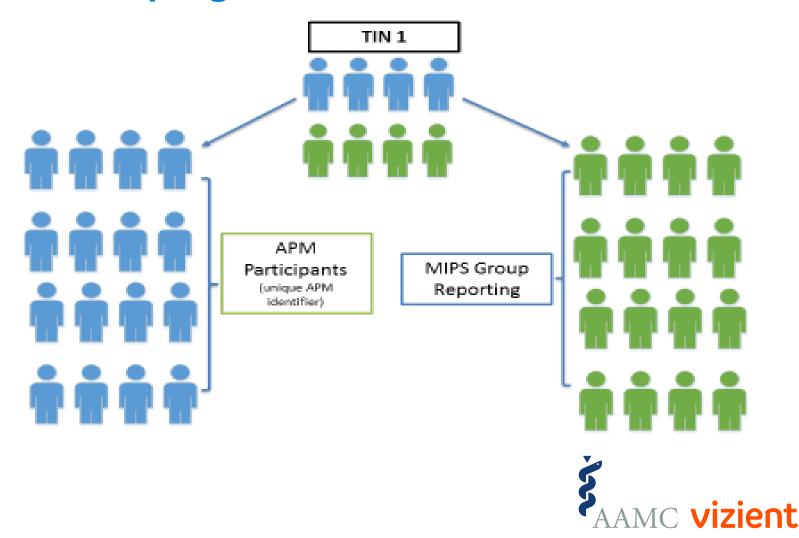
Oncology Care Model-One-sided Risk Oncology Care Model-Two-sided Risk

Vermont Medicare ACO Initiative (as part of the Vermont All-Payer ACO Model)



Remember: It is possible that parts of your TIN may be in different programs!







Hierarchy for Final Score

Example	Final score used to determine payment adjustments
TIN/NPI has more than one APM Entity Final Score	The highest of the APM Entity final scores
TIN/NPI has an APM final score and also has a group final score	APM entity final score
TIN/NPI has a group final score and an individual final score, but no APM Entity final score	The highest of the group or individual final score





Resource Links

- Medicare Physician Fee Schedule/Quality Payment Program Proposed Rule
 - https://www.gpo.gov/fdsys/pkg/FR-2018-07-27/pdf/2018-14985.pdf
- CMS Fact Sheet on QPP
 - https://www.cms.gov/Medicare/Quality-Payment-Program/Resource-Library/2019-QPP-proposedrule-fact-sheet.pdf





Questions and Feedback

- AAMC Staff
 - Gayle Lee, <u>galee@aamc.org</u>
 - Kate Ogden, <u>kogden@aamc.org</u>
- Vizient Staff
 - Chelsea Arnone, chelsea.arnone@vizientinc.com
 - Dave Troland, <u>david.troland@vizientinc.com</u>
 - Jake Langley, jake.langley@vizientinc.com





This information is proprietary and highly confidential. Any unauthorized dissemination, distribution or copying is strictly prohibited. Any violation of this prohibition may be subject to penalties and recourse under the law. Copyright 2018 Vizient, Inc. All rights reserved.

